

SHOWN IN THE REFERENCE ELEVATION -A

NOTES :

- READ THIS DRAWING IN CONJUNCTION WITH ALL CONSU SPECIALISTS' ORAWINGS, DETAILS, SCHEDULES & SPECI I. SPRINGER INSTALLATION II. AUTOMATIC FIRE DETECTION SYSTEMS III. AIR CONDITIONING SYSTEM & DISTRIBUTION(HVAC) IV. EMERGENCY LIGHTING V. PRIMARY WITHING DESIGN & DISTRIBUTION

- ALL WORK IS TO BE CARRIED OUT STRICTLY IN ACCORDANCE WITH IS STANDARDS (WHERE APPLICABLE) & BEST TRADE PRACTICES. AL WORK MUST SATISFY THE REQUIREMENTS OF THE LOCAL AUTHORITI
- WHITE WATER DESIGN STUDIO TO APPROVE ALL CONTRACTORS' SETTINGS OUT & ALL CO-ORDINATION SHOP DRAWNINGS FRIOR IT ALL MANUFACTURERS, CONTRACTORS, INSTALLERS & SPECIALIS' BE RESPONSIBLE FOR ENSURING THAT ALL OF THEIR COMMENCE OF INSTALLATION
- ALL FIT-OUT CONTRACTORS & SPECIALISTS TO PREPARE FULL SHOP DRAWINGS WITH SPECIFIC REFERENCE TO SITE CONDITIONS FOR WHITE WATER DESIGN STUDIO APPROVAL PRIOR TO MANUFACTURE INSTALLATION AS APPROPRIATE TO THEIR TASK.

KEY PLAN :



Ш		AMN	IENDMENTS :	
Ш	П	S.NO.	REV.DATE	DESCRIPTION
Ш		1.	18.10.2023	PART GFC - R0
Ш	П	2.	03.11.2023	PART GFC - R1
Ш	П	3.	30.11.2023	GFC
Ш				
4				
Ш				

DRAWING NO :

KFC-AIR-DL-PLU-DRL-02

R0

DRAWING TITLE :

DRAINAGE LAYOUT

LOCATION:

DELHI

DATE : 30.11.2023 SCALE : NTS DRN. BY : VAIBHAV

PROJECT

KFC, AIRPORT @ DELHI.

TRAVEL FOOD SERVICE





HEAD OFFICE:-Anchorage, off Govandi Station Rd Near Amarnath Patil Ground, Govandi-(E) Mumbai 400 088

TEL: +91 22 6740 7640. Email:studio@whitewaterdesign.in

ON SITE

SCANNER BOX

(300X300MM)

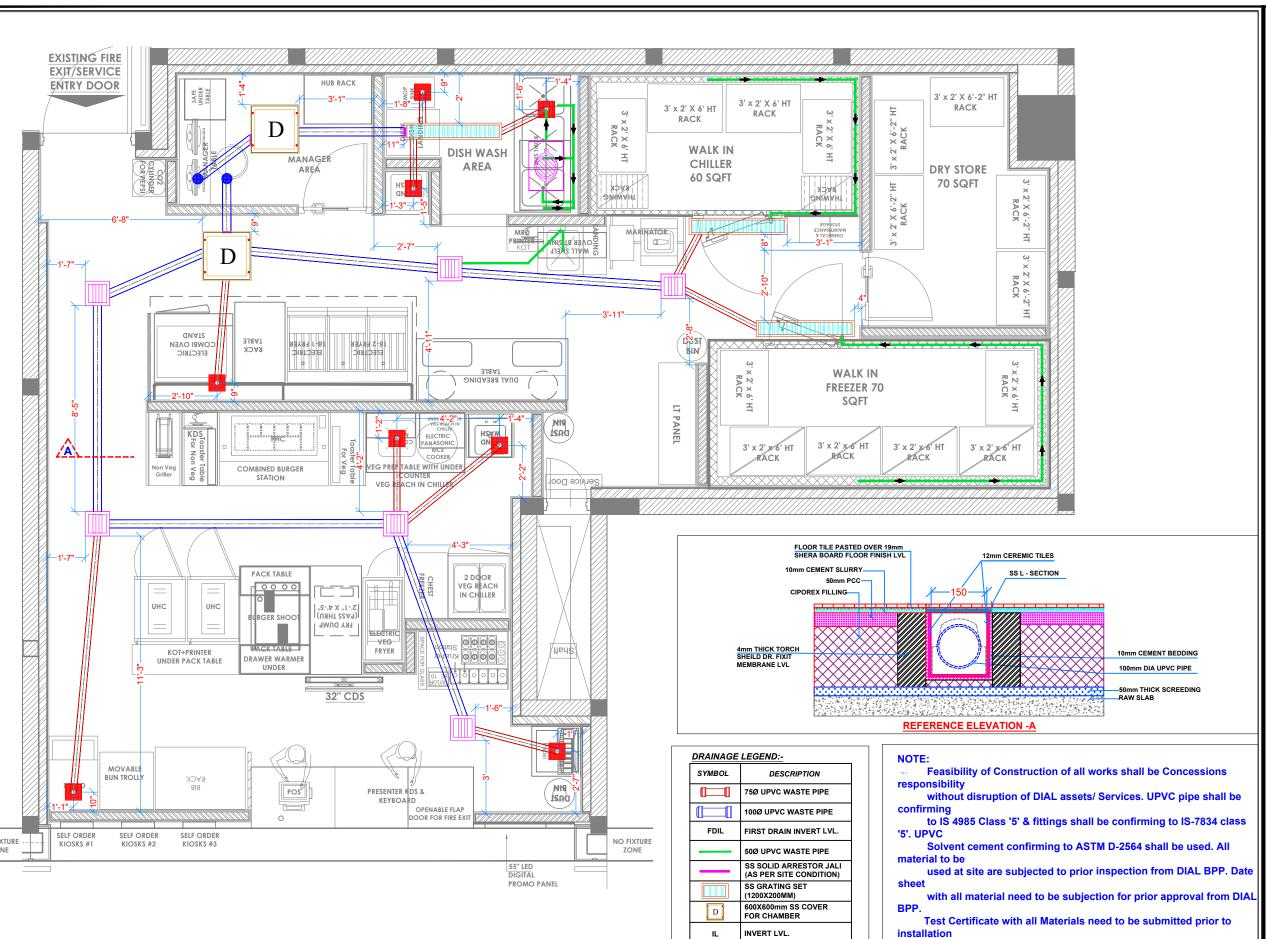
NOTE:- 1) Slope - 1:100mm

SS GRATING SET

PORTABLE GREASE TRAP)

2) UPVC PIPE IS:4985, Class'5'.

- Each drain Shall go Through Grease trap. Only HVAC Condensate drain is
- allowed to be constructed without grease trap.
- Approved intakes of UPVC pipes are: ASTRAL & SUPREME only. Supporting shall be done as per on site approval from DIAL BPP.
- **■Complete piping shall go through trench on floor & niche in**



NOTES :

- THIS DRAWINGS TO BE READ IN CONJUNCTION WITH ALL OTHER RELEVANT DRAWINGS.
- READ THIS DRAWING IN CONJUNCTION WITH ALL CONSULTANTS' 8
 SPECIALISTS' DRAWINGS, DETAILS, SCHEDULES 8. SPECIFICATIONS:
 I. SPRINKLER INSTALLATION:
 II. AUTOMATIC FIRE DETECTION SYSTEMS
 III. AIR CONDITIONING SYSTEM 8 DISTRIBUTION(HVAC)
 IV. EMERGENCY LIGHTING
 V. PRIMARY WITHON DESIGN 8 DISTRIBUTION

- ALL WORK IS TO BE CARRIED OUT STRICTLY IN ACCORDANCE WITH IS STANDARDS (WHERE APPLICABLE) & BEST TRADE PRACTICES. AL WORK MUST SATISFY THE REQUIREMENTS OF THE LOCAL AUTHORITI
- WHITE WATER DESIGN STUDIO TO APPROVE ALL CONTRACTORS' SETTINGS OUT & ALL CO-ORDINATION SHOP DRAWINGS PRIOR TO ALL MANUFACTURERS, CONTRACTORS, INSTALLERS & SPECIALIST BE RESPONSIBLE FOR ENSURING THAT ALL OF THEIR COMMENCE! OF INSTALLATION
- ALL FIT-OUT CONTRACTORS & SPECIALISTS TO PREPARE FULL SHOP DRAWINGS WITH SPECIFIC REFERENCE TO SITE CONDITIONS FOR WHITE WATER DESIGN STUDIO APPROVAL PRIOR TO MANUFACTURE & INSTALLATION AS APPROPRIATE TO THEIR TASK.

KEY PLAN :



	AMN	IENDMENTS :	
ll	S.NO.	REV.DATE	DESCRIPTION
II	1.	18.10.2023	PART GFC - R0
ll	2.	03.11.2023	PART GFC - R1
II	3.	30.11.2023	GFC
ll			
Iſ			
li			
li			

DRAWING NO :

KFC-AIR-DL-PLU-DRDL-03 R0

DRAWING TITLE :

DRAINAGE DIMENSION LAYOUT

LOCATION:

DELHI

DATE : 30.11.2023 SCALE : NTS DRN. BY : VAIBHAV

PROJECT

KFC, AIRPORT @ DELHI.

TRAVEL FOOD SERVICE

HITE WATE DESIGN STUDIO



HEAD OFFICE:-Anchorage, off Govandi Station Rd Near Amarnath Patil Ground, Govandi-(E) Mumbai 400 088 TEL: +91 22 6740 7640.

Email:studio@whitewaterdesign.in

Supporting shall be done as per on site approval from DIAL BPP. **■Complete piping shall go through trench on floor & niche in**

allowed to be constructed without grease trap.

Each drain Shall go Through Grease trap. Only HVAC Condensate

Approved intakes of UPVC pipes are: ASTRAL & SUPREME only.

during MIR process.

drain is

200X200MM GRATING

ON SITE

SCANNER BOX (PORTABLE GREASE TRAP)

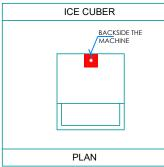
(300X300MM)

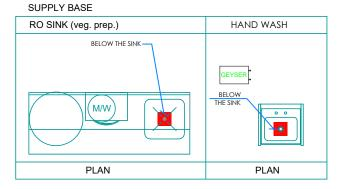
NOTE:- 1) Slope - 1:100mm

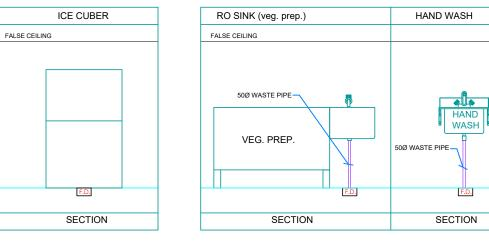
SS GRATING SET

2) UPVC PIPE IS:4985, Class'5'.

MOH AREA



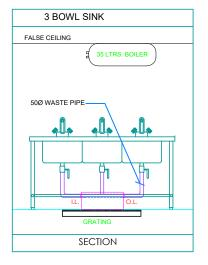




3 BOWL SINK

PLAN

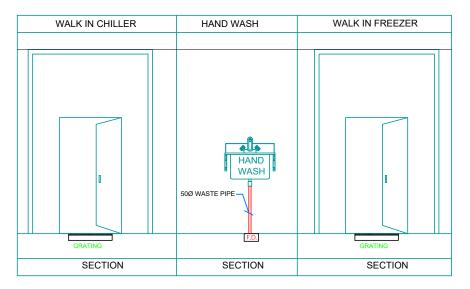
DISH WASH AREA



LEGENID

LEGEND	
4	50Ø BALL VALVE BELOW SINK
•	FLOOR DRAIN
	48" X 8" OPEN GRATING
	50Ø UPVC WASTE PIPE
	PORTABLE SS GREASE TRAP

WALK IN CHILLER HAND WASH WALK IN FREEZER • PLAN



NOTE:

Feasibility of Construction of all works shall be Concessions responsibility

without disruption of DIAL assets/ Services. UPVC pipe shall be

to IS 4985 Class '5' & fittings shall be confirming to IS-7834 class '5'. UPVC

Solvent cement confirming to ASTM D-2564 shall be used. All material to be

used at site are subjected to prior inspection from DIAL BPP. Date sheet

with all material need to be subjection for prior approval from DIAL BPP. Test Certificate with all Materials need to be submitted prior to

installation during MIR process.

Each drain Shall go Through Grease trap. Only HVAC Condensate drain is

allowed to be constructed without grease trap.

- Approved intakes of UPVC pipes are: ASTRAL & SUPREME only. Supporting shall be done as per on site approval from DIAL BPP.
- **■Complete piping shall go through trench on floor & niche in** wall (if required)

NOTES :

- READ THIS DRAWING IN CONJUNCTION WITH ALL CONSUL SPECIALISTS' DRAWINGS, DETAILS, SCHEDULES & SPECIF I. SPRINKLER INSTALLATION II. AUTOMATIC FIRE DETECTION SYSTEMS III. AIR CONDITIONING SYSTEM & DISTRIBUTION(HVAC) IV. EMERCENCY LIGHTING V. PRIMARY WIRING DESIGN & DISTRIBUTION

- ALL WORK IS TO BE CARRIED OUT STRICTLY IN ACCORDANCE WITH IS STANDARDS (WHERE APPLICABLE) & BEST TRADE PRACTICES. ALL WORK MUST SATISFY THE REQUIREMENTS OF THE LOCAL AUTHORIT
- WHITE WATER DESIGN STUDIO TO APPROVE ALL CONTRACTORS' SETTINGS OUT & ALL CO-ORDINATION SHOP DRAWINGS FRIOR IT ALL MANUFACTURESS, CONTRACTORS, INSTALLERS & SPECIALIS' BE RESPONSIBLE FOR ENSURING THAT ALL OF THEIR COMMENCE OF INSTALLATION
- ALL FIT-OUT CONTRACTORS & SPECIALISTS TO PREPARE FULL SHOP DRAWINGS WITH SPECIFIC REFERENCE TO SITE CONDITIONS FOR WHITE WATER DESIGN STUDIO APPROVAL PRIOR TO MANUFACTURE INSTALLATION AS APPROPRIATE TO THEIR TASK.

KEY PLAN :



AMN	AMMENDMENTS:					
S.NO.	REV.DATE	DESCRIPTION				
1.	18.10.2023	PART GFC - R0				
2.	30.11.2023	GFC				

DRAWING NO:

KFC-AIR-DL-PLU-DDL-04

DRAWING TITLE:

DRAINAGE DETAILS LAYOUT

R0

LOCATION:

DELHI

DATE : 30.11.2023 SCALE : NTS DRN. BY : VAIBHAV

PROJECT:

KFC, AIRPORT @ DELHI.

TRAVEL FOOD SERVICE





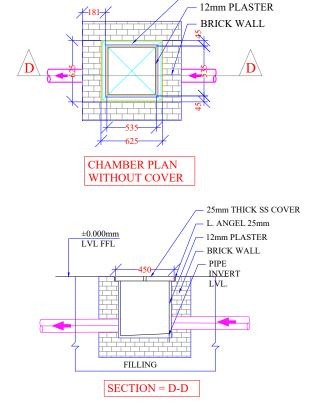
HEAD OFFICE:-Anchorage, off Govandi Station Rd Near Amarnath Patil Ground, Govandi-(E) Mumbai 400 088 TEL: +91 22 6740 7640. Email:studio@whitewaterdesign.in

300mm x 300mm GRATING DETAIL - 12mm PLASTER - 100mm BRICK WALL CHAMBER PLAN L. ANGEL 25mm - 12mm PLASTER - 100mm BRICK WALL PIPE INVERT LVL. FILLING SECTION = B-B 1.6mm PURPORTED SHEET (S.S. 304) - GRATING 20mm (S.S. 304)

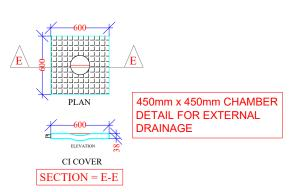
_ L. ANGEL 25mm - 12mm PLASTER CHAMBER PLAN WITHOUT GRATIN - GRATING 20mm (S.S. 304) L. ANGEL 25mm 12mm PLASTER L. ANGEL 25mm — 100mm BRICK WALL — PIPE INVERT LVL.

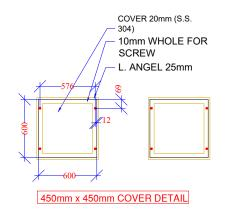
FILLING SECTION = A-A

1200mm x 200mm GRATING DETAIL



L. ANGEL 25mm





CHAMBER DETAILS LAYOUT

NOTES :

- THIS DRAWINGS TO BE READ IN CONJUNCTION WITH ALL OTHER RELEVANT DRAWINGS.
- READ THIS DRAWING IN CONJUNCTION WITH ALL CONSUSPECIALISTS' DRAWINGS, DETAILS, SCHEDULES & SPECII I., SPRINKER INSTALLATION II. AUTOMATIC FIRE DETECTION SYSTEMS III. AIR CONDITIONING SYSTEM & DISTRIBUTION(HVAC) IV. EMERGENCY LIGHTING V. PRIMARY WIRNO DESIGN & DISTRIBUTION

- ALL WORK IS TO BE CARRIED OUT STRICTLY IN ACCORDANCE WITH IS STANDARDS (WHERE APPLICABLE) & BEST TRADE PRACTICES. AL WORK MUST SATISFY THE REQUIREMENTS OF THE LOCAL AUTHORITI
- WHITE WATER DESIGN STUDIO TO APPROVE ALL CONTRACTORS' SETTINGS OUT & ALL CO-ORDINATION SHOP DRAWINGS PRIOR IT ALL MANUFACTURESS, CONTRACTORS, INSTALLERS & SPECIALIS BE RESPONSIBLE FOR ENSURING THAT ALL OF THEIR COMMENCE OF INSTALLATION
- ALL FIT-OUT CONTRACTORS & SPECIALISTS TO PREPARE FULL SHOP DRAWINGS WITH SPECIFIC REFERENCE TO SITE CONDITIONS FOR WHITE WATER DESIGN STUDIO APPROVAL PRIOR TO MANUFACTURE & INSTALLATION AS APPROPRIATE TO THEIR TASK.

KEY PLAN:



ш							
	AMMENDMENTS:						
I	S.NO.	REV.DATE	DESCRIPTION				
I	1.	03.11.2023	PART GFC				
I	2.	30.11.2023	GFC				
I							
I							
I							
I							
I							
Ш			•				

DRAWING NO :

KFC-AIR-DL-PLU-CDL-05

DRAWING TITLE :

CHAMBER DETAILS LAYOUT

R0

LOCATION:

DELHI

DATE : 30.11.2023 SCALE : NTS DRN. BY : VAIBHAV CHKD. BY : RITESH

PROJECT:

KFC, AIRPORT @ DELHI.

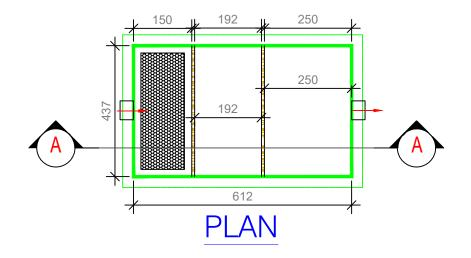
CLIENT:

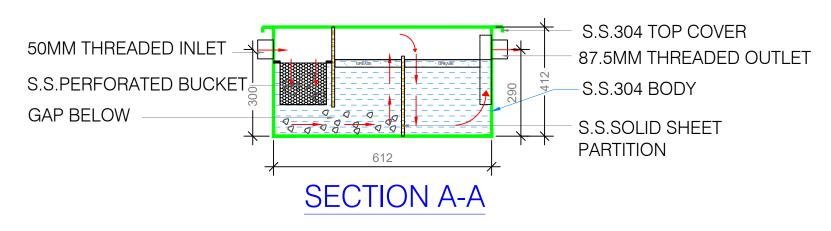
TRAVEL FOOD SERVICE



HEAD OFFICE:-Anchorage, off Govandi Station Rd Near Amarnath Patil Ground, Govandi-(E) Mumbai 400 088 TEL: +91 22 6740 7640.

Email:studio@whitewaterdesign.in





PORTABLE GREASE TRAP DETAILS

Nugreen Grease separator "NGT 8/14/20/30/40/50/70/100"

GREASE TRAP SS 304	INLET/OUTLET (mm)	HOLDING CAPACITY (Litre)	FLOW (Lit/Min)	BOTTOM TO CENTRE OF INLET (A) (mm)	BOTTOM TO CENTRE OF INLET (B) (mm)	WIDTH (mm)	LENGTH (mm)	HEIGHT (mm)	GREASE CAPACITY (kg)
NGT 8	50	15.9	18	177	177	262	355	280	3
NGT 50	87.5	72	95	300	290	437	612	412	23

NOTES:

- READ THIS DRAWING IN CONJUNCTION WITH ALL CONS. SPECIALISTS' ORAWINGS, DETAILS, SCHEDULES & SPECI I. SPRINKER INSTALLATION II. AUTOMATIC FIRE DETECTION SYSTEMS III. AIR CONDITIONING SYSTEM & DISTRIBUTION(HVAC) IV. EMERGENCY LIGHTING IV. PRIMARY WITHON DESIGN & DISTRIBUTION

- ALL FIT-OUT CONTRACTORS & SPECIALISTS TO PREPARE FULL SHOP DRAWINGS WITH SPECIFIC REFERENCE TO SITE CONDITIONS FOR WHITE WATER DESIGN STUDIO APPROVAL PRIOR TO MANUFACTURI INSTALLATION AS APPROPRIATE TO THEIR TASK.



AMMENDMENTS:			
S.NO.	REV.DATE	DESCRIPTION	
1.	03.11.2023	PART GFC	
2.	30.11.2023	GFC	

KFC-AIR-DL-PLU-GTDL-06 R0

DRAWING TITLE :

GREASE TRAP DETAILS LAYOUT

LOCATION:

DELHI

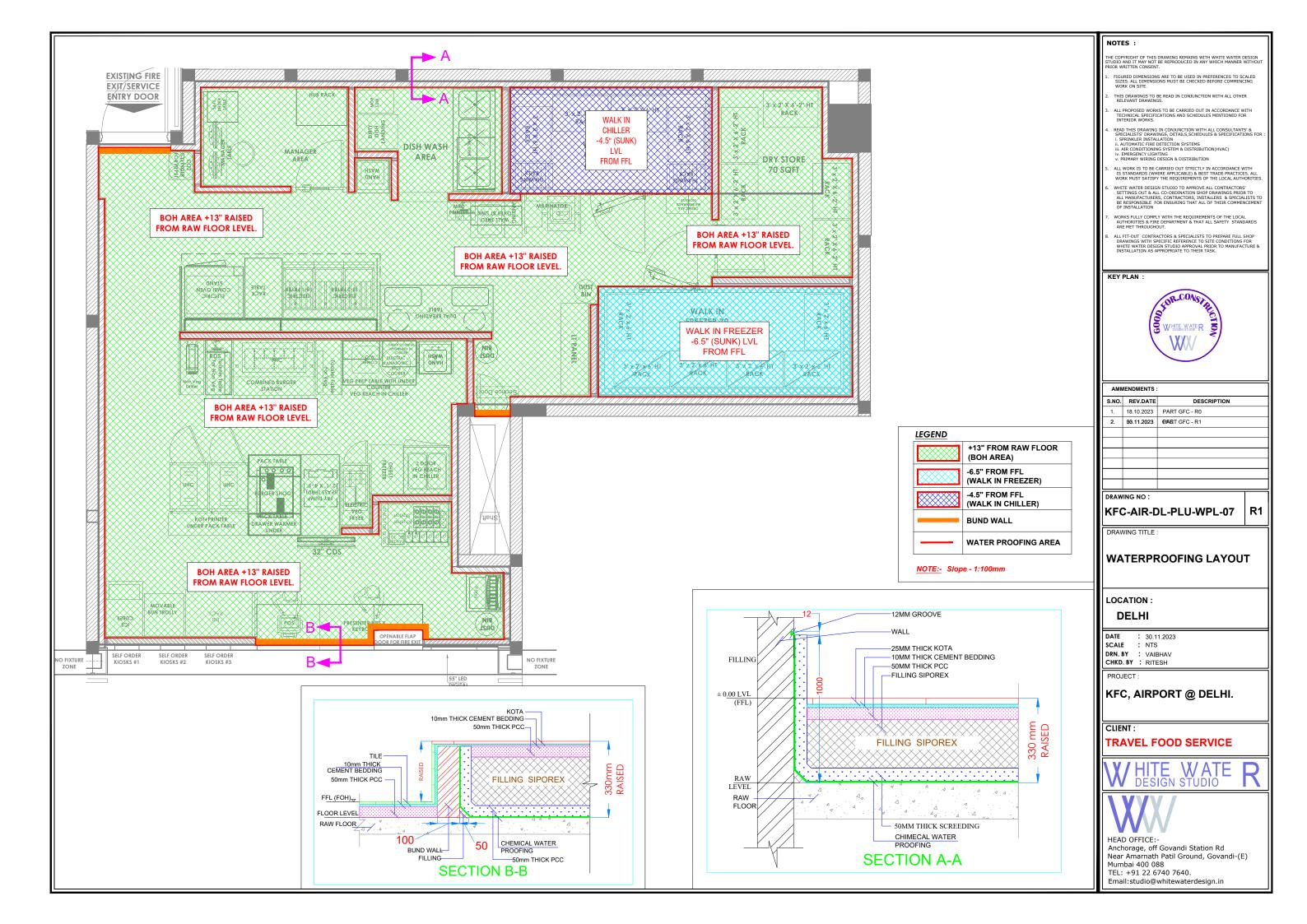
DATE : 30.11.2023 **SCALE** : NTS DRN. BY : VAIBHAV

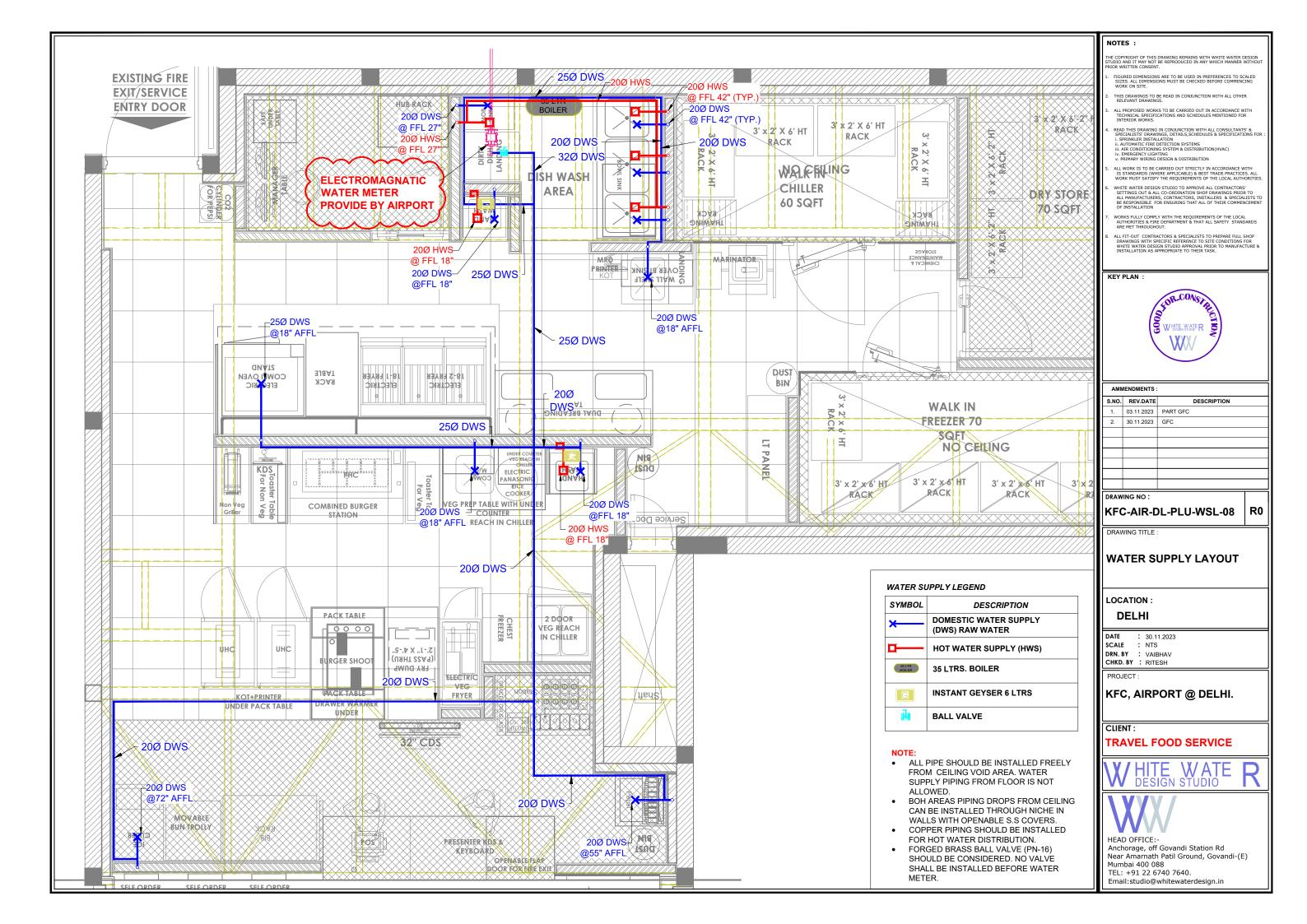
KFC, AIRPORT @ DELHI.

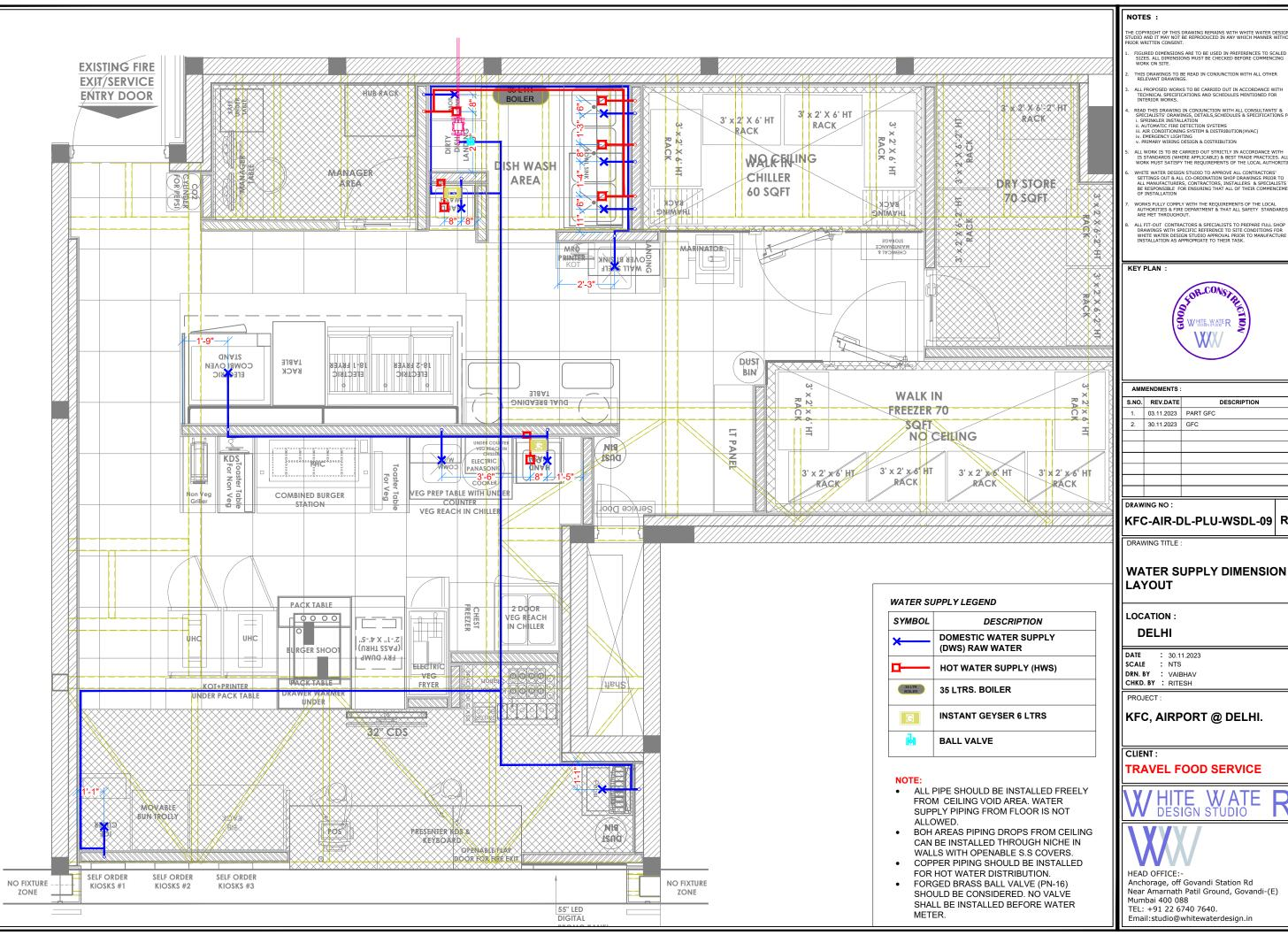
TRAVEL FOOD SERVICE

HEAD OFFICE:-Anchorage, off Govandi Station Rd Near Amarnath Patil Ground, Govandi-(E) Mumbai 400 088 TEL: +91 22 6740 7640.

Email:studio@whitewaterdesign.in







THE COPYRIGHT OF THIS DRAWING REMAINS WITH WHITE WATER DESIGN STUDIO AND IT MAY NOT BE REPRODUCED IN ANY WHICH MANNER WITHOUR RIOR WRITTEN CONSENT.

- THIS DRAWINGS TO BE READ IN CONJUNCTION WITH ALL OTHER RELEVANT DRAWINGS.
- WHITE WATER DESIGN STUDIO TO APPROVE ALL CONTRACTORS' SETTINGS OUT & ALL CO-ORDINATION SHOP DRAWINGS PRIOR TO ALL MANUFACTURERS, CONTRACTORS, INSTALLERS & SPECIALIST BE RESPONSIBLE FOR ENSURING THAT ALL OF THEIR COMMENCE! OF INSTALLATION
- ALL FIT-OUT CONTRACTORS & SPECIALISTS TO PREPARE FULL SHOP DRAWINGS WITH SPECIFIC REFERENCE TO SITE CONDITIONS FOR WHITE WATER DESIGN STUDIO APPROVAL PRIOR TO MANUFACTURE & INSTALLATION AS APPROPRIATE TO THEIR TASK.



ı	AMN	MENDMENTS :	
ı	S.NO.	REV.DATE	DESCRIPTION
ı	1.	03.11.2023	PART GFC
ı	2.	30.11.2023	GFC
ı			
ı			

KFC-AIR-DL-PLU-WSDL-09 R0

WATER SUPPLY DIMENSION

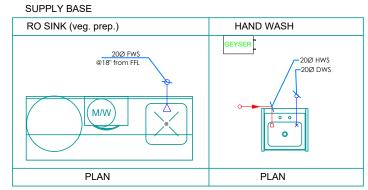
TRAVEL FOOD SERVICE

Anchorage, off Govandi Station Rd Near Amarnath Patil Ground, Govandi-(E)

Email:studio@whitewaterdesign.in

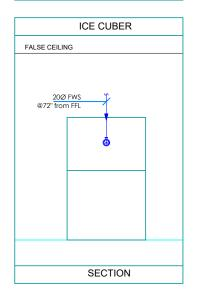
MOH AREA ICE CUBER 20Ø FWS @24" from FFL

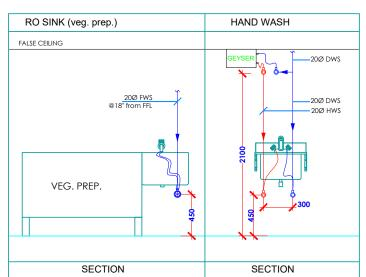
PLAN

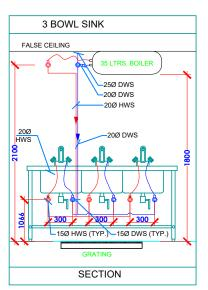


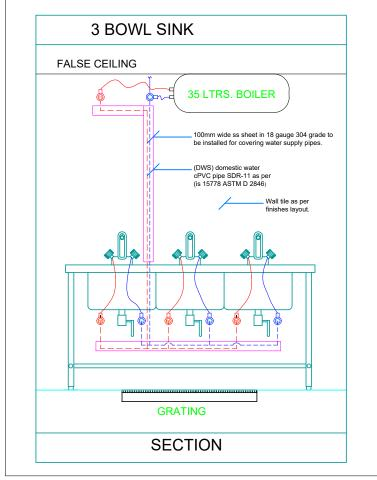
3 BOWL SINK 20Ø DWS 35 LTRS, BOILER PLAN

DISH WASH AREA











- READ THIS DRAWING IN CONJUNCTION WITH ALL CONSU SPECIALISTS' DRAWINGS, DETAILS, SCHEDULES & SPECII I. SPRINKER INSTALLATION II. AUTOMATIC FIRE DETECTION SYSTEMS III. AUT CONDITIONING SYSTEM & DISTRIBUTION(HVAC) IV. EMERGENCY LIGHTING V. PRIMARY WITHING DESIGN & DISTRIBUTION

- ALL WORK IS TO BE CARRIED OUT STRICTLY IN ACCORDANCE WITH IS STANDARDS (WHERE APPLICABLE) & BEST TRADE PRACTICES. AL WORK MUST SATISFY THE REQUIREMENTS OF THE LOCAL AUTHORITI
- WHITE WATER DESIGN STUDIO TO APPROVE ALL CONTRACTORS' SETTINGS OUT & ALL CO-ORDINATION SHOP DRAWINGS FRIOR IT ALL MANUFACTURESS, CONTRACTORS, INSTALLERS & SPECIALIS' BE RESPONSIBLE FOR ENSURING THAT ALL OF THEIR COMMENCE OF INSTALLATION
- ALL FIT-OUT CONTRACTORS & SPECIALISTS TO PREPARE FULL SHOP DRAWINGS WITH SPECIFIC REFERENCE TO SITE CONDITIONS FOR WHITE WATER DESIGN STUDIO APPROVAL PRIOR TO MANUFACTURE INSTALLATION AS APPROPRIATE TO THEIR TASK.

KEY PLAN:



AMN	AMMENDMENTS:					
S.NO.	REV.DATE	DESCRIPTION				
1.	03.11.2023	PART GFC				
2.	30.11.2023	GFC				

DRAWING NO:

KFC-AIR-DL-PLU-WSDTL-10 R0

DRAWING TITLE :

WATER SUPPLY DETAILS LAYOUT

LOCATION:

DELHI

DATE SCALE : NTS DRN. BY : VAIBHAV

PROJECT:

KFC, AIRPORT @ DELHI.

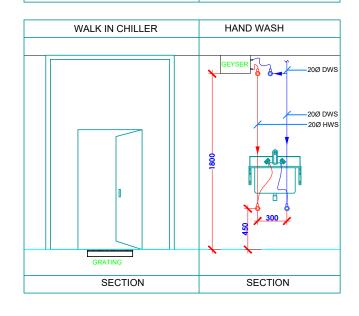
TRAVEL FOOD SERVICE





HEAD OFFICE:-Anchorage, off Govandi Station Rd Near Amarnath Patil Ground, Govandi-(E) Mumbai 400 088 TEL: +91 22 6740 7640. Email:studio@whitewaterdesign.in

WALK IN CHILLER HAND WASH -20Ø HWS -20Ø DWS PLAN PLAN

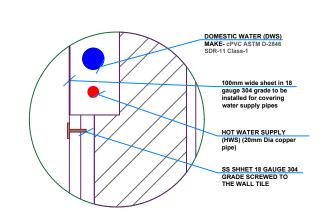


LEGEND

п—	20Ø HOT WATER SUPPLY - HWS
×	20Ø DOMESTIC WATER SUPPLY - DWS
	ANGLE COCK FOR HOT WATER
	ANGLE COCK FOR COLD WATER

WATER SUPPLY

- **ALL WATER SUPPLY PIPING SHALL BE** CPVC.I.E. 10KG/CM2 PRESSURE RATING (ASTRAL/SUPREME MAKE) (cPVC PIPE-SRD 11 CLASS CONFIRMING THE ASTM D2846 & IS15778)
- **COPPER PIPING SHOULD BE INSTALLED** FOR HOT WATER DISTRIBUTION.
- ALL HOT WATER SUPPLY AND RETURN PIPING SHALL BE COVERED WITH 25MM OR NITRILE RUBBER AS SPECIFIED



DETAIL

