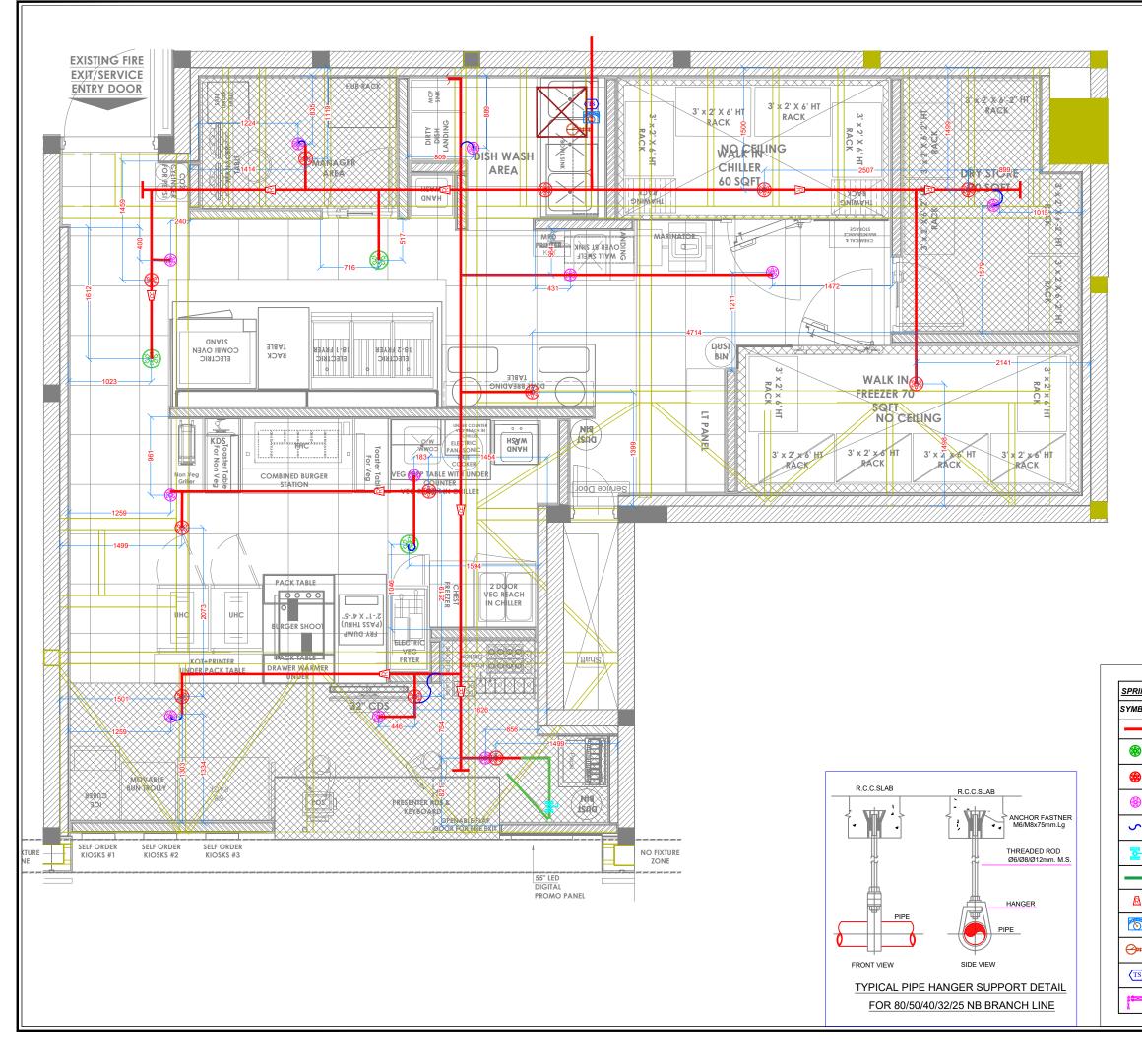


|  | <ul> <li>THE COPYREGIT OF THIS DRAWING REMAINS WITH WHITE WATER DESIGN STUDIO AND IT MAY NOT DE REPRODUCED IN ANY WHITEW MARKEN WITHOUT PRIOR WHITEW CONSENT.</li> <li>FIGURED DIMENSIONS ARE TO BE USED IN PREFERENCES TO SCALED SURCES. ALL DIMENSIONS MUST BE CHECKED BEFORE COMMENCING WORK ON SITE.</li> <li>THIS DRAWINGS TO BE READ IN CONJUNCTION WITH ALL OTHER RELEVANT DRAWINGS.</li> <li>ALL PROPOSED WORKS TO BE CARRIED OUT IN ACCORDANCE WITH TECHNICAL SPECIFICATIONS AND SCHEDULES MENTIONED FOR INTERIOR WORKS.</li> <li>READ THIS DRAWINGS IN CONJUNCTION WITH ALL OTHER RELEVANT DRAWINGS. DETAILS, SCHEDULES A SPECIFICATIONS FOR SCHEDULES MENTIONED FOR INTERIOR WORKS.</li> <li>READ THIS DRAWING IN CONJUNCTION WITH ALL CONCULTANTS' &amp; SPECIALISTS' DRAWINGS, DETAILS, SCHEDULES &amp; SPECIFICATIONS FOR SCHEDULES A SPECIFICATIONS FOR SCHEDULES AND STRUCTURE INSTALLATION II. AUTOMATIC TREE DETECTION SYSTEMS III. AUTOMATIC TREE DETECTION SYSTEMS III. AUTOMATIC TREE DETECTION SYSTEM A DISTRIBUTION (HAC) III. ENTRANCE WITH IS SCHADED (MARKEN WITHING DEGINA A DISTRIBUTION (MARKEN WITHING DESIGN A DISTRIBUTION)</li> <li>ALL WORK IS TO BE CARRED OUT STRICTLY IN ACCORDANCE WITH INSTALMARY WIRKING DESIGN A DISTRIBUTION (MARKEN WITH BURGEN AND STRUCTURES AND STRUCTURES AND STRUCTURES AND STRUCTURES AND AND AND AND AND AND AND AND AND AND</li></ul> |  |  |
|--|--|--|--|
|  | AMMENDMENTS :           S.NO.         REV.DATE         DESCRIPTION           1.         30.11.2023         GFC           2.         07.12.2023         R1.   |  |  |
| & FITTINGS - IS 1239 Part<br>G 'C'' Heavy.<br>LER PIPES BOTTOM<br>M) FROM FINISH FLOOR<br>JRE GAUGE (0-18KG &<br>RINE FILLED) TO BE<br>LED NEAR INLET VALVE.<br>R SWITCH & FLOW<br>4 TO BE INSTALLED AT<br>VALVE & TO BE<br>CATED TO FAS PANEL.<br>ROUTING SPRINKLER<br>LEASE FOLLOW HVAC<br>OTHER SERVICES &<br>T THE PIPE WHEREVER<br>VISORY VALVE TO BE | SPRINKLER LAYOUT.<br>(BELOW STRUCTURE)<br>LOCATION :<br>DELHI  |  |  |
|  | DATE : 07.12.2023<br>SCALE : NTS<br>DRN. BY : VAIBHAV<br>CHKD. BY : RITESH<br>PROJECT :<br>KFC, AIRPORT @ DELHI.   |  |  |
| ATED WITH DIAL<br>M.   | CLIENT :<br>TRAVEL FOOD SERVICE<br>WHITE WATE R<br>DESIGN STUDIO<br>HEAD OFFICE:-<br>Anchorage, off Govandi Station Rd<br>Near Amarnath Patil Ground, Govandi-(E)<br>Mumbai 400 088<br>TEL: +91 22 6740 7640.<br>Email:studio@whitewaterdesign.in  |  |  |

NOTES :



NOTES : THE COPYRIGHT OF THIS DRAWING REMAINS WITH WHITE WATER DESIGN STUDIO AND IT MAY NOT BE REPRODUCED IN ANY WHICH MANNER WITHOU RIOR WRITTEN CONSENT. FIGURED DIMENSIONS ARE TO BE USED IN PREFERENCES TO SCALED SIZES. ALL DIMENSIONS MUST BE CHECKED BEFORE COMMENCING WORK ON SITE. THIS DRAWINGS TO BE READ IN CONJUNCTION WITH ALL OTHER RELEVANT DRAWINGS. ALL PROPOSED WORKS TO BE CARRIED OUT IN ACCO TECHNICAL SPECIFICATIONS AND SCHEDULES MENT INTERIOR WORKS. READ THIS DRAWING IN CONJUNCTION WITH ALL CONSULTANTS' & SPECIALISTS' DRAWINGS, DETALIS, SCHEDULES & SPECIFICATIONS II. SPRINKER INSTALLATION III. AIR CONDITIONING SYSTEMS IIII. AIR CONDITIONING SYSTEM & DISTRIBUTION(HVAC) V. PRIMARY WIRING DESIGN & DISTRIBUTION V. PRIMARY WIRING DESIGN & DISTRIBUTION ALL WORK IS TO BE CARRIED OUT STRICTLY IN ACCORDANCE WITH IS STANDARDS (WHERE APPLICABLE) & BEST TRADE PRACTICES. ALL WORK MUST SATISFY THE REQUIREMENTS OF THE LOCAL AUTHORITI WHITE WATER DESIGN STUDIO TO APPROVE ALL CONTRACTORS' SETTINGS OUT & ALL CO-ORDINATION SHOP DRAWINGS PRIOR TO ALL MANUFACTURES, CONTRACTORS, INSTALLERS & SPECIALIST BE RESPONSIBLE FOR ENSURING THAT ALL OF THEIR COMMENCE OF INSTALLATION WORKS FULLY COMPLY WITH THE REQUIREMENTS OF THE LOCAL AUTHORITIES & FIRE DEPARTMENT & THAT ALL SAFETY STANDA ARE MET THROUGHOUT. ALL FIT-OUT CONTRACTORS & SPECIALISTS TO PREPARE FULL SHOP DRAWINGS WITH SPECIFIC REFERENCE TO SITE CONDITIONS FOR WHITE WATER DESIGN STUDIO APPROVAL PRIOR TO MANUFACTURE & INSTALLATION AS APPROPRIATE TO THEIR TASK. KEY PLAN : SOR.CONS 0 AMMENDMENTS : S.NO. REV.DATE DESCRIPTION 1. 30.11.2023 GFC 2. 07.12.2023 R1. DRAWING NO : KFC-AIR-DL-PLU-SPCL-02 R1 DRAWING TITLE : SPRINKLER DIMENSION LAYOUT. (BELOW STRUCTURE) LOCATION : DELHI DATE : 07.12.2023 SCALE : NTS DRN. BY : VAIBHAV CHKD. BY : RITESH PROJECT : KFC, AIRPORT @ DELHI. CLIENT : TRAVEL FOOD SERVICE WHITE WATE R

| NKLER LEGEND |                                  |  |
|--------------|----------------------------------|--|
| BOL          | DESCRIPTION                      |  |
| _            | SPRINKLER PIPE                   |  |
| 8            | PENDANT SPRINKLER<br>79 DEGREE C |  |
| 9            | UPRIGHT SPRINKLER<br>68 DEGREE C |  |
| 9            | PENDANT SPRINKLER<br>68 DEGREE C |  |
|              | 25MM FLEXIBLE<br>SPRINKLER DROP  |  |
| ł            | DRAIN VALVE                      |  |
|              | DRAIN PIPE                       |  |
| <u>3</u>     | PIPE REDUCER                     |  |
|              | FLOW SWITCH                      |  |
| npt:         | PRESSURE GAUGE                   |  |
| s            | TAMPER SWITCH                    |  |
|              | TAMPER SWITCH                    |  |
|              |                                  |  |

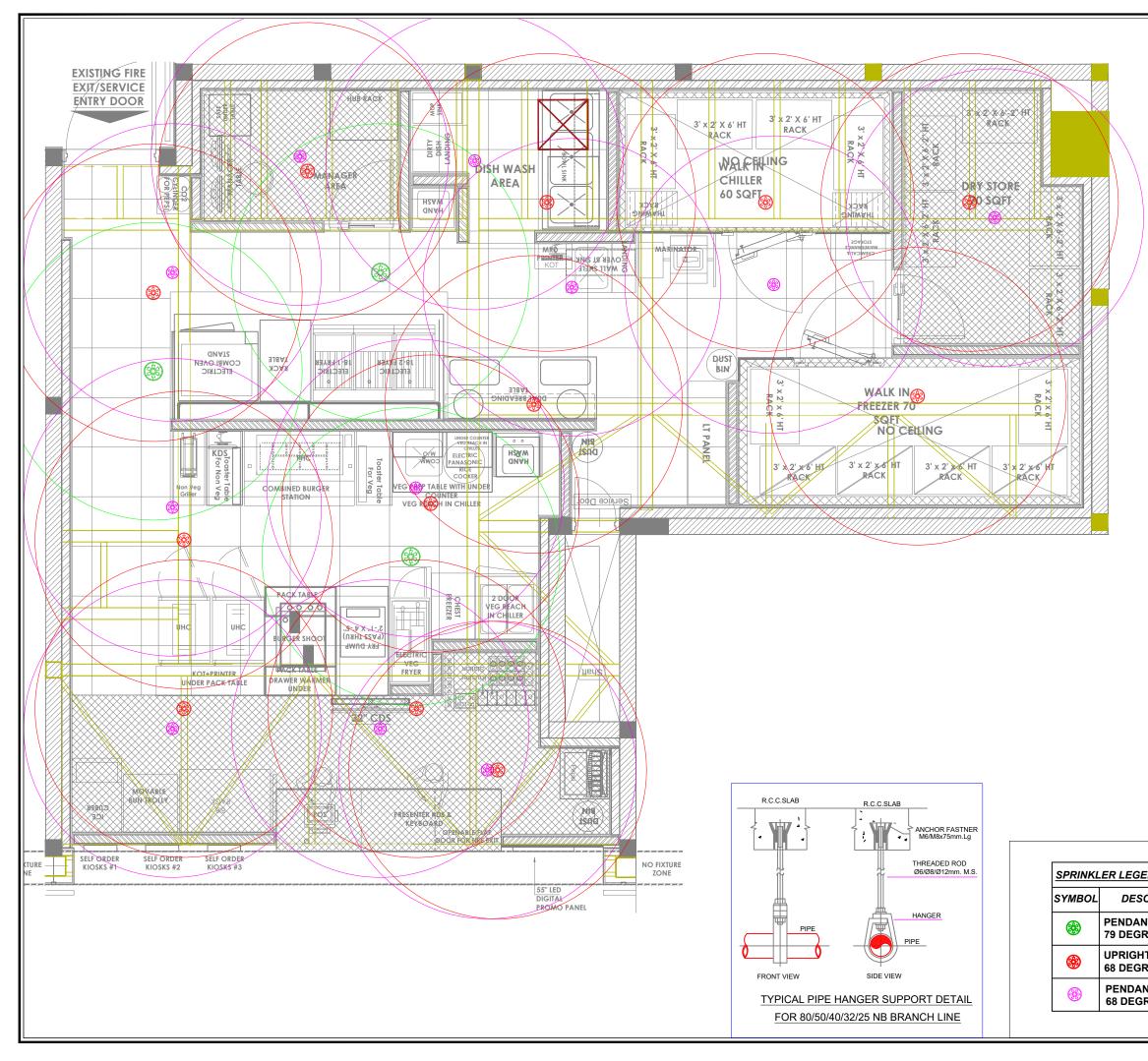
HEAD OFFICE:-

Mumbai 400 088

TEL: +91 22 6740 7640. Email:studio@whitewaterdesign.in

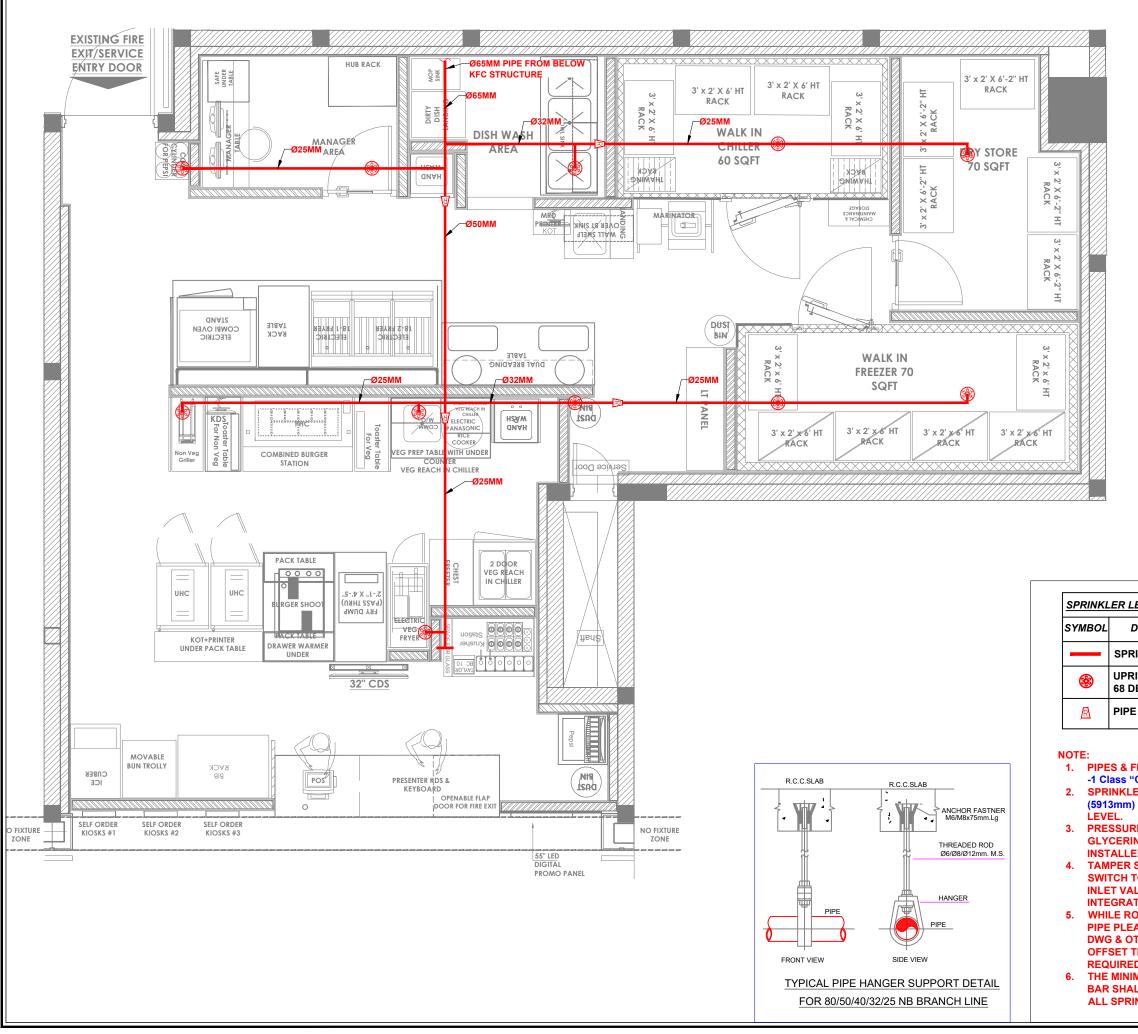
Anchorage, off Govandi Station Rd

Near Amarnath Patil Ground, Govandi-(E)



|                                | STUDIO<br>PRIOR W<br>1. FIGG<br>SIZ<br>WO<br>2. THIS<br>REI<br>3. ALL<br>TREI<br>INT<br>4. REAL<br>SIZ<br>SIZ<br>SIZ<br>SIZ<br>SIZ<br>SIZ<br>SIZ<br>SIZ<br>SIZ<br>SIZ | AND IT MAY NOT<br>RITTER CONSENT<br>RED DIMENSION<br>ES, ALL DIMENSI<br>RK ON SITE.<br>5 DRAWINGS TO 1<br>LEVANT DRAWING<br>PROPOSED WORN<br>PROPOSED WORN<br>PROPOSED WORN<br>CIALLISTS DRAWING<br>CIALLISTS DRAWING<br>RINKLER INSTAL<br>AND AND AND AND AND<br>RINKLER INSTAL<br>MICONDITIONIN<br>EMERGENCY LIGH<br>WORK IS TO BE (<br>STANDARDS (WHING<br>WORK IS TO BE (<br>STANDARDS (WHING<br>WHING<br>WORK IS TO BE (<br>STANDARDS (WHING<br>WHING<br>WHING<br>WORK IS TO BE (<br>STANDARDS (WHING<br>WHING<br>WHING<br>WHING<br>WHING<br>WHING<br>WHING<br>WHING<br>WHING<br>WHING<br>WHING<br>WHING<br>WHING<br>WHING<br>WHING<br>WHING<br>WHING<br>WHING<br>WHING<br>WHING<br>WHING<br>WHING<br>WHING<br>WHING<br>WHING<br>WHING<br>WHING<br>WHING<br>WHING<br>WHING<br>WHING<br>WHING<br>WHING<br>WHING<br>WHING<br>WHING<br>WHING<br>WHING<br>WHING<br>WHING<br>WHING<br>WHING<br>WHING<br>WHING<br>WHING<br>WHING<br>WHING<br>WHING<br>WHING<br>WHING<br>WHING<br>WHING<br>WHING<br>WHING<br>WHING<br>WHING<br>WHING<br>WHING<br>WHING<br>WHING<br>WHING<br>WHING<br>WHING<br>WHING<br>WHING<br>WHING<br>WHING<br>WHING<br>WHING<br>WHING<br>WHING<br>WHING<br>WHING<br>WHING<br>WHING<br>WHING<br>WHING<br>WHING<br>WHING<br>WHING<br>WHING<br>WHING<br>WHING<br>WHING<br>WHING<br>WHING<br>WHING<br>WHING<br>WHING<br>WHING<br>WHING<br>WHING<br>WHING<br>WHING<br>WHING<br>WHING<br>WHING<br>WHING<br>WHING<br>WHING<br>WHING<br>WHING<br>WHING<br>WHING<br>WHING<br>WHING<br>WHING<br>WHING<br>WHING<br>WHING<br>WHING<br>WHING<br>WHING<br>WHING<br>WHING<br>WHING<br>WHING<br>WHING<br>WHING<br>WHING<br>WHING<br>WHING<br>WHING<br>WHING<br>WHING<br>WHING<br>WHING<br>WHING<br>WHING<br>WHING<br>WHING<br>WHING<br>WHING<br>WHING<br>WHING<br>WHING<br>WHING<br>WHING<br>WHING<br>WHING<br>WHING<br>WHING<br>WHING<br>WHING<br>WHING<br>WHING<br>WHING<br>WHING<br>WHING<br>WHING<br>WHING<br>WHING<br>WHING<br>WHING<br>WHING<br>WHING<br>WHING<br>WHING<br>WHING<br>WHING<br>WHING<br>WHING<br>WHING<br>WHING<br>WHING<br>WHING<br>WHING<br>WHING<br>WHING<br>WHING<br>WHING<br>WHING<br>WHING<br>WHING<br>WHING<br>WHING<br>WHING<br>WHING<br>WHING<br>WHING<br>WHING | NS ARE TO BE USED IN PREFERENCES TO SCALE<br>IONS MUST BE CHECKED BEFORE COMMENCING<br>BE READ IN CONJUNCTION WITH ALL OTHER<br>GS.<br>IKS TO BE CARRIED OUT IN ACCORDANCE WITH<br>CATTONS AND SCHEDULES MENTIONED FOR<br>G IN CONJUNCTION WITH ALL CONSULTANTS' &<br>INGS, DETAILS,SCHEDULES & SPECIFICATIONS<br>LIATION<br>DETEICTION SYSTEMS<br>NG SYSTEM & DISTRIBUTION(HVAC) | FOR :      |
|--------------------------------|---|--|---|------------|
|                                | 7. WOF<br>AU<br>AU<br>8. ALL<br>DR<br>WH  | RESPONSIBLE FI<br>INSTALLATION<br>RKS FULLY COMPL<br>THORITIES & FIR<br>E MET THROUGHO<br>FIT-OUT CONTRA<br>AWINGS WITH SP<br>HITE WATER DESI  | FOR ENSURING THAT ALL OF THEIR COMMENCEM  | S          |
|                                | KEY   | PLAN :   | WHIEKALER   |            |
|                                |   | MENDMENTS :  | :   |            |
|                                | S.NO.   | REV.DATE   |   |            |
|                                | 1.  | 30.11.2023<br>07.12.2023   | GFC<br>R1.  |            |
|                                | <u> </u>  | 01.12.2023   |   |            |
|                                |   |  |   |            |
|                                |   |  |   |            |
|                                |   |  |   |            |
|                                |   | /ING NO :<br><b>C-AIR-C</b>  | DL-PLU-SPCL-03  | <b>R</b> 1 |
|                                | SPI<br>LA   | YOUT.  | ER COVERAGE<br>STRUCTURE)   |            |
|                                |   | ATION :<br>DELHI   |   |            |
|                                |   |  | BHAV  |            |
|                                |   | C, AIRP  | PORT @ DELHI.   |            |
| END                            |   |  | OOD SERVICE   |            |
| CRIPTION                       | X   |  | TEWATE  | 2          |
| NT SPRINKLER<br>REE C          |   | X  | X   |            |
| REE C<br>NT SPRINKLER<br>REE C | Anch<br>Near  |  | f Govandi Station Rd<br>h Patil Ground, Govandi-(E)   |            |
|                                | TEL:  | +91 22 6   | 5740 7640.<br>Dwhitewaterdesign.in  |            |

NOTES :



|  | <ul> <li>INTERIOR WORKS.</li> <li>Read THE DRAWINGS. IN CONJUNCTION WITH ALL CONSULTANTS' &amp; SPECIALISTS' DRAWINGS, DETAILS, SCHEDULES &amp; SPECIFICATIONS FOR: <ol> <li>PRIMARY MERING ENTALISTION</li> <li>AUTOMATIC FIRE DETECTION SYSTEMS</li> <li>AUTOMATIC FIRE DE CARRIED OUT STRICTLY IN ACCORDANCE WITH</li> <li>IS STANDARDS (WHERE APPLICABLE) &amp; BEST TRADE PRACTICES. ALL WORK WHITE WATER DESIGN STUDIO TO APPROVE ALL CONTRACTORS' SATTINGS OUT &amp; ALL CO-ORDINATION SHOP DRAWINGS RIGH TO A AUTHORTITES.</li> <li>WITH WATER DESIGN STUDIO TO APPROVE ALL CONTRACTORS' SATTINGS OUT &amp; ALL CO-ORDINATION SHOP DRAWINGS RIGH TO ALL MANUFACTURES, CONTRACTORS, INSTALLERS &amp; SPECIALISTS TO BE REPONSIBLE FOR ENSURING THAT ALL OF THER COMMENCEMENT OF INSTALLATION</li> <li>WORKS TULY COMPLY WITH THE REQUIREMENTS OF THE LOCAL AUTHORTITES &amp; FIRE DEPARTMENT &amp; THAT ALL SAFETY STANDARDS ARE MET THROUGHOUT.</li> <li>AUL FIT-OUT CONTRACTORS &amp; SPECIALISTS TO REPARE FULL SHOP DRAWINGS WITH SPECIFIC REFRENCE TO SITE CONDITIONS FOR WHITE WATER DESIGN STUDIO APPROVALE TO THEIR TASK.</li> </ol></li></ul> KEEY PLAN : |  |  |
|--|---|--|--|
|  | AMMENDMENTS :   |  |  |
|  | S.NO.         REV.DATE         DESCRIPTION           1.         30.11.2023         GFC  |  |  |
|  | 2. 07.12.2023 R1.   |  |  |
|  |   |  |  |
|  |   |  |  |
|  |   |  |  |
|  | KFC-AIR-DL-PLU-SPL-04 R1  |  |  |
|  | DRAWING TITLE :   |  |  |
| EGEND<br>DESCRIPTION   | SPRINKLER LAYOUT.   |  |  |
|  | (ABOVE STRUCTURE)   |  |  |
|  | LOCATION :  |  |  |
| EGREE C  | DELHI   |  |  |
| REDUCER  | DATE : 07.12.2023   |  |  |
|  | SCALE : NTS<br>DRN. BY : VAIBHAV<br>CHKD. BY : RITESH   |  |  |
| ITTINGS - IS 1239 Part   | PROJECT :   |  |  |
| C" Heavy.<br>ER PIPES BOTTOM<br>FROM FINISH FLOOR  | KFC, AIRPORT @ DELHI.   |  |  |
| RE GAUGE (0-18KG &<br>NE FILLED) TO BE<br>ED NEAR INLET VALVE.                                   | CLIENT :<br>TRAVEL FOOD SERVICE   |  |  |
| SWITCH & FLOW<br>TO BE INSTALLED AT<br>LVE & TO BE   | WHITEWATER<br>DESIGN STUDIO   |  |  |
| TED TO FAS PANEL.<br>DUTING SPRINKLER<br>ASE FOLLOW HVAC<br>THER SERVICES &<br>'HE PIPE WHEREVER |   |  |  |
| D.<br>MUM PRESSURE OF 0.5<br>LL BE MAINTAINED AT<br>NKLER POINTS.                                | HEAD OFFICE:-<br>Anchorage, off Govandi Station Rd<br>Near Amarnath Patil Ground, Govandi-(E)<br>Mumbai 400 088<br>TEL: +91 22 6740 7640.<br>Email:studio@whitewaterdesign.in   |  |  |
|  |   |  |  |

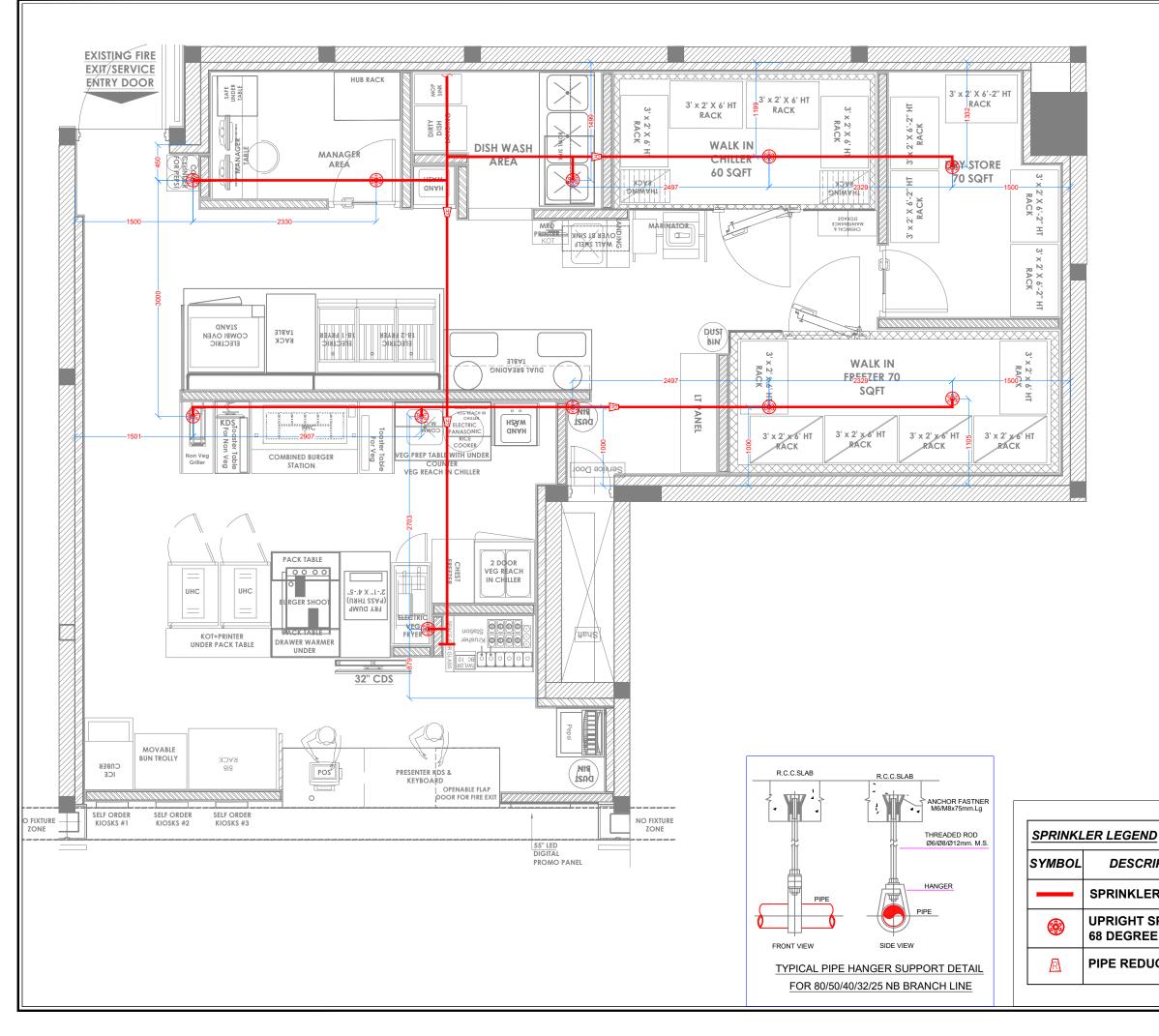
## NOTES :

THE COPRIGHT OF THIS DRAWING BEHARINS WITH WHITE WATER DESIGN STUDIO AND THAY NOT BE REPRODUCED IN ANY WHICH MANNER WITHOU PRIOR WRITTEN CONSENT. 1. FIGURED DIMENSIONS ARE TO BE USED IN REFERENCES TO SCALED SIZES, ALL DIMENSIONS MUST BE CHECKED BEFORE COMMENCING WORK ON SITE.

THIS DRAWINGS TO BE READ IN CONJUNCTION WITH ALL OTHER RELEVANT DRAWINGS.

RIED OUT IN ACCOR

LL PROPOSED WORKS TO BE CAR TECHNICAL SPECIFICATIONS AND



NOTES : THE COPYRIGHT OF THIS DRAWING REMAINS WITH WHITE WATER DESIGN STUDIO AND IT MAY NOT BE REPRODUCED IN ANY WHICH MANNER WITHOU RIOR WRITTEN CONSENT. FIGURED DIMENSIONS ARE TO BE USED IN PREFERENCES TO SCALED SIZES. ALL DIMENSIONS MUST BE CHECKED BEFORE COMMENCING WORK ON SITE. THIS DRAWINGS TO BE READ IN CONJUNCTION WITH ALL OTHER RELEVANT DRAWINGS. ALL PROPOSED WORKS TO BE CARRIED OUT IN ACCO TECHNICAL SPECIFICATIONS AND SCHEDULES MEN INTERIOR WORKS. READ THIS DRAWING IN CONJUNCTION WITH ALL CONSULTANTS' & SPECLALISTS' DRAWINGS, DETALS, SCHEDULES & SPECIFICATIONS I. SPRINCER INSTALLATION II. AUTOMATIC FIRE DETECTION SYSTEMS III. AIR CONDITIONING SYSTEM & DISTRIBUTION(HVAC) IV. EMRGENCY LIGHTING V. PRIMARY WIRING DESIGN & DISTRIBUTION ALL WORK IS TO BE CARRIED OUT STRICTLY IN ACCORDANCE WITH IS STANDARDS (WHERE APPLICABLE) & BEST TRADE PRACTICES. ALL WORK MUST SATISFY THE REQUIREMENTS OF THE LOCAL AUTHORITII WHITE WATER DESIGN STUDIO TO APPROVE ALL CONTRACTORS' SETTINGS OUT & ALL CO-ORDINATION SHOP DRAWINGS PRIOR TO ALL MANUFACTURES, CONTRACTORS, INSTALLERS & SPECIALIST BE RESPONSIBLE FOR ENSURING THAT ALL OF THEIR COMMENCE OF INSTALLATION WORKS FULLY COMPLY WITH THE REQUIREMENTS OF THE LOCAL AUTHORITIES & FIRE DEPARTMENT & THAT ALL SAFETY STANDA ARE MET THROUGHOUT. ALL FIT-OUT CONTRACTORS & SPECIALISTS TO PREPARE FULL SHOP DRAWINGS WITH SPECIFIC REFERENCE TO SITE CONDITIONS FOR WHITE WATER DESIGN STUDIO APPROVAL PRIOR TO MANUFACTURE & INSTALLATION AS APPROPRIATE TO THEIR TASK. KEY PLAN : FOR-CONS XXX/ AMMENDMENTS : S.NO. REV.DATE DESCRIPTION 30.11.2023 GFC 1 2. 07.12.2023 R1. DRAWING NO : KFC-AIR-DL-PLU-SPL-05 **R1** DRAWING TITLE : SPRINKLER DIMENSION LAYOUT. (ABOVE STRUCTURE) LOCATION : DELHI DATE : 07.12.2023 SCALE : NTS DRN. BY : VAIBHAV CHKD. BY : RITESH PROJECT : KFC, AIRPORT @ DELHI. CLIENT : **TRAVEL FOOD SERVICE** HITEWATE R

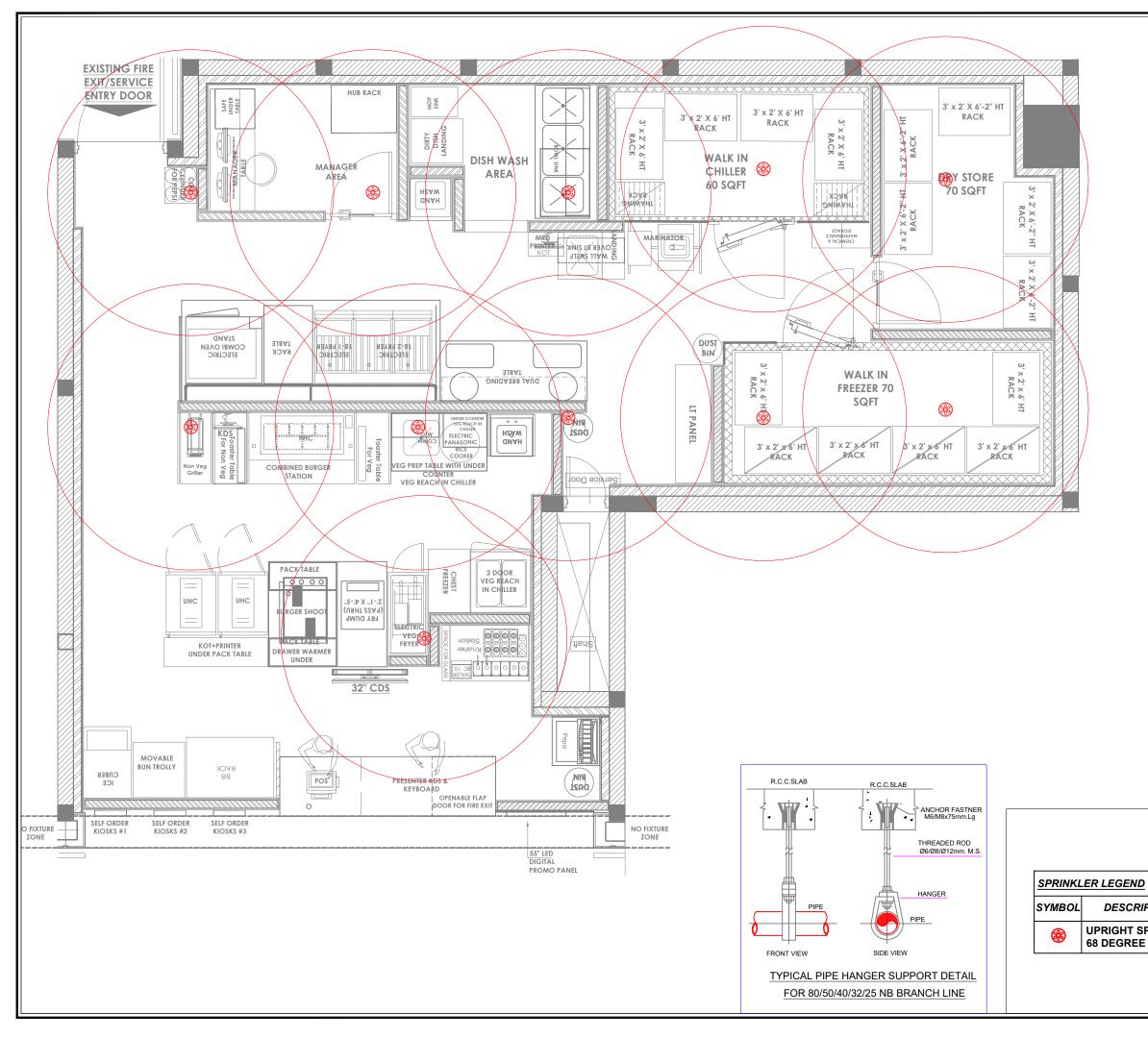
DESCRIPTION

SPRINKLER PIPE

**UPRIGHT SPRINKLER** 68 DEGREE C

PIPE REDUCER

HEAD OFFICE:-Anchorage, off Govandi Station Rd Near Amarnath Patil Ground, Govandi-(E) Mumbai 400 088 TEL: +91 22 6740 7640. Email:studio@whitewaterdesign.in



NOTES : THE COPYRIGHT OF THIS DRAWING REMAINS WITH WHITE WATER DESIGN STUDIO AND IT MAY NOT BE REPRODUCED IN ANY WHICH MANNER WITHOU RIOR WRITTEN CONSENT. FIGURED DIMENSIONS ARE TO BE USED IN PREFERENCES TO SCALED SIZES. ALL DIMENSIONS MUST BE CHECKED BEFORE COMMENCING WORK ON SITE. THIS DRAWINGS TO BE READ IN CONJUNCTION WITH ALL OTHER RELEVANT DRAWINGS. ALL PROPOSED WORKS TO BE CARRIED OUT IN ACCORDANCE WITH TECHNICAL SPECIFICATIONS AND SCHEDULES MENTIONED FOR INTERIOR WORKS. READ THIS DRAWING IN CONJUNCTION WITH ALL CONSULTANTS' & SPECIALISTS' DRAWINGS, DETAILS, SCHEDULES & SPECIFICATIONS I. SPRINKER INSTALLATION II. AUTOMATIC FIRE DETECTION SYSTEMS II. AIR CONDITIONING SYSTEM & DISTRIBUTION(HVAC) IV. EMRGENCY LIGHTING V. PRIMARY WIRKING DESIGN & DISTRIBUTION ALL WORK IS TO BE CARRIED OUT STRICTLY IN ACCORDANCE WITH IS STANDARDS (WHERE APPLICABLE) & BEST TRADE PRACTICES. ALL WORK MUST SATISFY THE REQUIREMENTS OF THE LOCAL AUTHORITII WHITE WATER DESIGN STUDIO TO APPROVE ALL CONTRACTORS' SETTINGS OUT & ALL CO-ORDINATION SHOP DRAWINGS PRIOR TO ALL MANUFACTURES, CONTRACTORS, INSTALLERS & SPECIALIST BE RESPONSIBLE FOR ENSURING THAT ALL OF THEIR COMMENCE OF INSTALLATION WORKS FULLY COMPLY WITH THE REQUIREMENTS OF THE LOCAL AUTHORITIES & FIRE DEPARTMENT & THAT ALL SAFETY STANDA ARE MET THROUGHOUT. ALL FIT-OUT CONTRACTORS & SPECIALISTS TO PREPARE FULL SHOP DRAWINGS WITH SPECIFIC REFERENCE TO SITE CONDITIONS FOR WHITE WATER DESIGN STUDIO APPROVAL PRIOR TO MANUFACTURE & INSTALLATION AS APPROPRIATE TO THEIR TASK. KEY PLAN : FOR.CONS **W**// AMMENDMENTS : S.NO. REV.DATE DESCRIPTION 30.11.2023 GFC 1 2. 07.12.2023 R1. DRAWING NO : KFC-AIR-DL-PLU-SPCL-06 R1 DRAWING TITLE : SPRINKLER COVERAGE LAYOUT. (ABOVE STRUCTURE) LOCATION : DELHI DATE : 07.12.2023 SCALE : NTS DRN. BY : VAIBHAV CHKD. BY : RITESH PROJECT : KFC, AIRPORT @ DELHI. CLIENT : TRAVEL FOOD SERVICE HITE WATE R

DESCRIPTION

UPRIGHT SPRINKLER 68 DEGREE C

HEAD OFFICE:-Anchorage, off Govandi Station Rd Near Amarnath Patil Ground, Govandi-(E) Mumbai 400 088 TEL: +91 22 6740 7640. Email:studio@whitewaterdesign.in