
# Signages – The Palace Halls

Date: 07 February 2024

## Sales office door signage

Measurement: 10 inch H x 15 inch W






## Conference room door signage

Measurement: 10 inch H x 15 inch W






## Green rooms signage

Total signages: 4 Measurement: 10 inch H x 15 inch W





## Green rooms signage

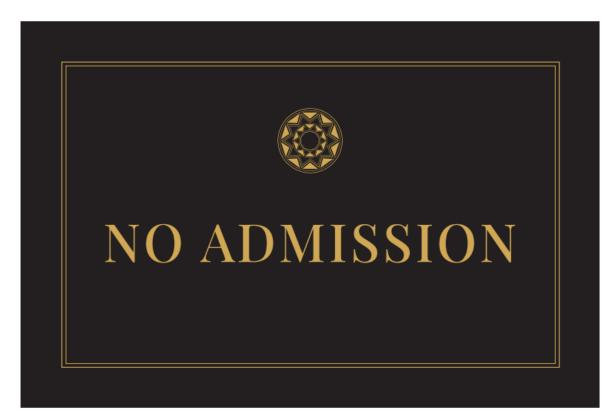
Total signages: 4 Measurement: 10 inch H x 15 inch W





## No Admission door signage

Measurement: height 10 inch H x 15 inch W






## Women's Loo


Measurement: 8.4 inches X 8.4 inches






## Men's loo

Measurement: 8.4 inches X 8.4 inches





## **Entrance Beem signage**

Measurement: 18 Inch H x 100 inch W






REST ROOM



# Ballroom 1 & 2 (external placement at Patio entrance)

Measurement: 4 feet X 4 feet






We recommend making this signage like the one on slide 11 (with the words Palace Halls) as 1. We don't have a

- . We don't have a prominent logo of Palace Halls outside the venue
- 2. Denoting just Ballroom 1 might not make sense for visitors



## Main Signage to be changed as per the fabrication

Measurement: 4 feet X 4 feet\*



This signage can just have the words Ball room 1 & 2 as it's inside the venue



\*The signage in sales office behind the desk is of the same size

#### **Fabrication details**

Picture 1:Matte black base of ACP material and Gold brushed Stainless steel for the logo and name (suggested by Marcon)

Picture 2: Reference for the backlighting



